BOSCH

Pressure Sensor Combined PST-F 1



- ▶ Pressure: 0 to 10 bar
- ▶ Temperature: -40 to 140°C
- ▶ Power supply: 5 V
- ▶ Weight: 36 g

This sensor is designed to measure relative gasoline pressure and gasoline temperature in port injection systems.

The pressure measurement of the sensor is by means of a piezoresistive element which is acted on by a silicon diaphragm in contact with the fluid being measured. The reference (relative) pressure is provided via an opening in the sensor housing and acts on the active upper side of the silicon diaphragm.

Application

Application 1	0 to 10 bar (a)
Application 2	-40 to 140°C
Reference	Relative
Max. pressure	20 bar
Operating temp. range	-40 to 140°C (140°C)
Media temp. range	-40 to 140°C (140°C)
Storage temp. range	-30 to 80°C
Fuel compatibility	Engine oils, most gasoline and Diesel fuels
Max. vibration	80 m/s² at 20 to 260 Hz 60 m/s² at 260 to 520 Hz

Technical Specifications

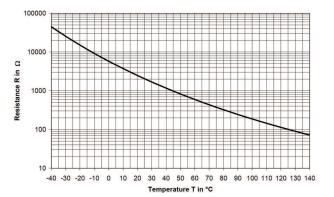
Mechanical Data

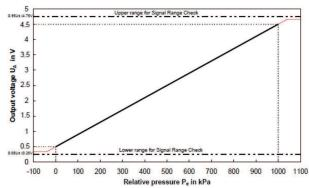
Male thread	M10x1
Weight without wire	36 g
Wrench size	27 mm
Installation torque	40 Nm
Sealing	Sealed cone

Electrical Data

Power supply U _s	4.75 to 5.25 V
Max power supply U _s max	16 V
Full scale output U _A	0.5 to 4.5 V $\rm U_{\rm s}$ ratiometric
Current I _s	10 mA
Characteristic 1	
Response time T10/90	Pressure: <5 ms Temperature: 9 s (response time of temperature signal in oil dip bath 20 to 100°C)
Compensated range	-40 to 130°C
Tolerance (FS) at U_{S}	+/-2 % at 25 to 85°C
Sensitivity	400 mV/bar at U_s = 5 V
Offset	500 mV at U _s = 5 V
Characteristic 2	
T [°C]	R [Ohm]
-40	44,864
-30	25,524
-20	15,067
-10	9,195
0	5,784
10	3,740
20	2,480
30	1,683
40	1,167
50	824
60	594
70	434.9

80	323.4
90	244
100	186.6
110	144.5
120	113.3
130	89.9
140	71.9





Dimensions

Connectors and Wires

Connector	Bosch Trapezoid
Mating connector	F02U.B00.751-01
Pin 2	Pressure Signal
Pin 3	Power Supply
Pin 4	Ground
Pin 5	Temperature Signal

Installation Notes

The sensor can be connected directly to most control units.

For temperature measurement please use a pull-up resistor with an optimal value of 4.6 kOhm.

The sensor has a protection for overvoltage, reverse polarity and short-circuit.

Please find further application hints in the offer drawing and free download of the sensor configuration file (*.sdf) for the Bosch Data Logging System at our homepage.

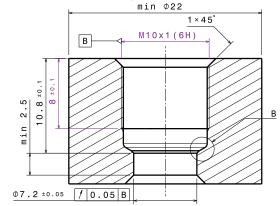
Safety Note

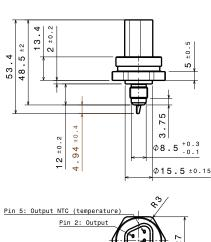
The sensor is not intended to be used for safety related applications without appropriate measures for signal validation in the application system.

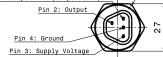
Ordering Information

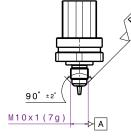
Pressure Sensor Combined PST-F 1 Order number F02U.V0U.194-01

Mounting bore dimensions









Represented by:

Europe: Bosch Engineering GmbH Motorsport Robert-Bosch-Allee 1 74232 Abstatt Germany Tel.: +49 7062 911 9101 Fax: +49 7062 911 79104 motorsport@bosch.com www.bosch-motorsport.de

North America: Bosch Engineering North America Motorsport 38000 Hills Tech Drive Farmington Hills, MI 48331-3417 United States of America TeL: +1 248 876 2977 Fax: +1 248 876 7373 motorsport@hosch.com motorsport@bosch.com www.bosch-motorsport.com

 ${}^{\odot}$ Bosch Engineering GmbH 2021 | Data subject to change without notice | , V, 14. Jan 2021

Asia-Pacific: Bosch Engineering Japan K.K. Motorsport 18F Queen's Tower C, 2-3-5 Minato Mirai Nishi-ku, Yokohama-shi Kanagawa 220-6218 Japan TeL: +81 45 650 5610 Fax: +81 45 650 5611 www.bosch-motorsport.jp

Australia, New Zealand and South Africa: Robert Bosch Pty. Ltd Motorsport 1555 Centre Road Clayton, Victoria, 3168 Australia Tel.: +61 (3) 9541 3901 motor.sport@au.bosch.com